Council Goals and Strategic Action Plan

Implementing a Vision

VISION

To be recognized as one of Florida's premier cities in which to live, work and play.

MISSION

To provide our residents, visitors, and business community with exceptional government services in order to improve the quality of life, grow the local economy, and protect the natural environment through a planned, integrative approach using available technology.



VALUES

Pride - Passion in working together for a better tomorrow.

Accountability - Accept responsibility for our actions and decisions. Leadership - Courage to shape our City today and into the future in a transparent manner. Motivated - Seek continuous improvement in all services. Collaborative - Dedicated to building partnerships that address community concerns and needs. where ship - Responsible for our actions and inactions. Achievement - Seek excellence in all that we do. Stewardship - Protectors of our natural environment. Trust - Mindful of our responsibility, we pledge to use taxpayer resources (time, talent, money) efficiently.

PROSPERITY 2021

Prosperity 2021 is our strategic economic development plan, outlining the City's efforts to maintain our neighborhoods, support existing businesses and encourage investment by attracting residents, visitors and businesses. The City continues to grow, consumer spending is up, unemployment is dropping and business is improving - all positive trends.

Capital Improvement Plan (CIP)

Fiscal Year 2015 Major Capital Projects by Fund

FY 2015 Budgeted Amount

\$1.550.000

CAPITAL PROJECTS FUND

City Hall Construction	\$6,210,353
Community Center Renovations	\$1,650,000
Holland Park Renovations	\$3,532,000
Seminole Woods Path	\$650,000

STREETS IMPROVEMENT FUND

Street Resurfacing	\$1,200,000
Palm Coast Pkwy Six-lane	\$5,106,000
Palm Harbor Pkwy Extension	\$2,165,000
Old Kings Road N. Extension	\$6,289,495
Old Kings Road Widening Design	\$1,560,000
Royal Palms Pkwy Improvements	\$1,330,000

UTILITY CAPITAL PROJECTS FUND


Old Kings Road Master Pump Station	
and Force Main	\$2,250,000
Reclaimed Water Mains	\$3,525,000

(Seminole Blvd & Matanzas Woods Pkwy)

STORMWATER MANAGEMENT CAPITAL FUND

WTP 2 - Well field Expansion

Swale Rehab & Pipe Replacements	\$2,268,082
Modeling Improvements (Sec. 34 & 37)	\$225,000
Weir Replacement (LO-1)	\$440,000
Major Crossing (Boulder Rock)	\$335,000





City Council

Mayor, Jon Netts (center)

Council Members (left to right)

District 2 David Ferguson, District 3 Jason DeLorenzo, (Vice Mayor)

District 4 Bill Lewis, District 1 Bill McGuire

Appointed Officials

City Manager, Jim Landon
City Attorney, William E. Reischmann, Jr.
City Clerk, Virginia Smith
Finance Director, Christopher M. Quinn
Information Technology Director, Steve Viscardi
Engineering & Stormwater Director, John C. Moden
Public Works Director, Richard H. Adams
Fire Chief, Michael C. Beadle
Parks & Recreation Director, Luciana Santangelo

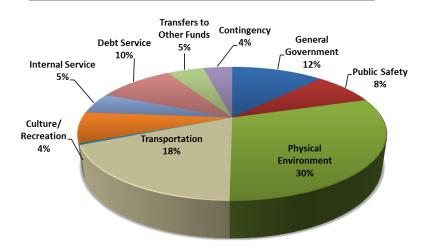
Community Development Director, Nestor Abreu

City Wide at a Glance

Budget by Fund Type

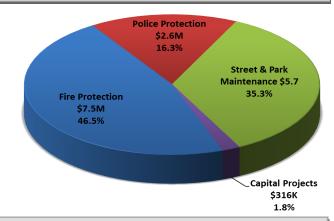
FUND/DEPARTMENT		FY 15		
General Fund	\$	29,189,443		
Special Revenue Funds		40,803,439		
Utility Fund		33,823,780		
Utility Capital Projects Fund	12,919,000			
Solid Waste Fund		7,373,520		
Stormwater Management Fund		7,762,071		
Building Permits Fund		2,730,683		
Information Technology Fund		2,563,605		
Enterprise Funds	67,172,659			
Internal Services Funds		8,231,374		
Subtotal Budget All Funds	\$	145,396,915		
Less: Interfund Transfers		16,290,143		
Total	\$ 129,106,772			

Expenditures by Function



Property Taxes

Services Provided through Property Taxes



Property Value Per Capita

Fiscal Year	Property Value	Percent Change	Population	Percent Change	Property Value Per Resident
2012	3,891,594,126	-12.87%	75,617	0.58%	51,465
2013	3,646,122,021	-6.31%	76,450	1.10%	47,693
2014	3,690,312,857	1.21%	77,068	0.81%	47,884
2015	3,895,717,814	5.57%	78,046	1.27%	49,916

Property Tax History

